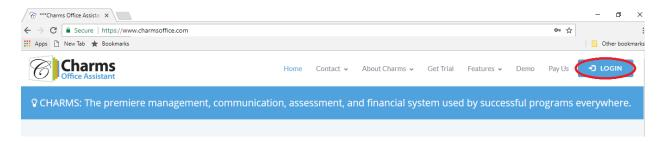
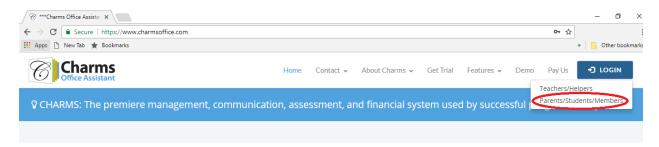
## PARENT/VOLUNTEER SIGN UP IN CHARMS

To access Charms as a parent to sign up for volunteer/donation opportunities go to <a href="https://www.charmsoffice.com">www.charmsoffice.com</a> (or click on the Charms link from the grizzlyband.org website):

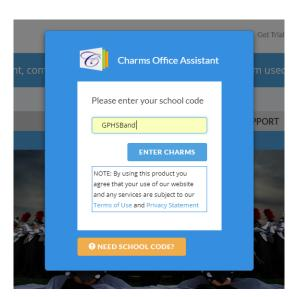
1) Click once on LOGIN button:



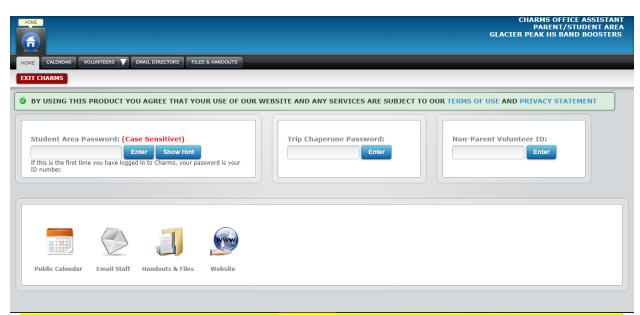
2) Click once on Parent/Student/Members:



3) Enter GPHSBand for the school code and click once on ENTER CHARMS:

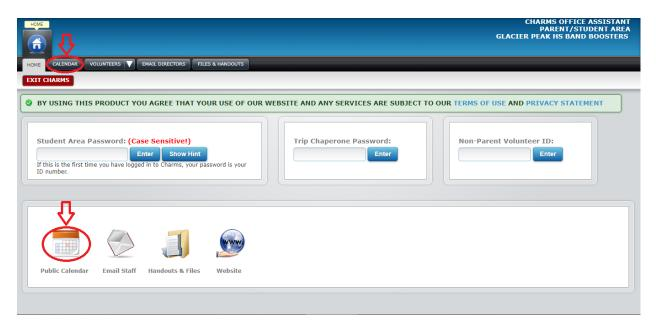


4) You will now be on the HOME page for Glacier Peak HS Band Boosters Charms Assistant:

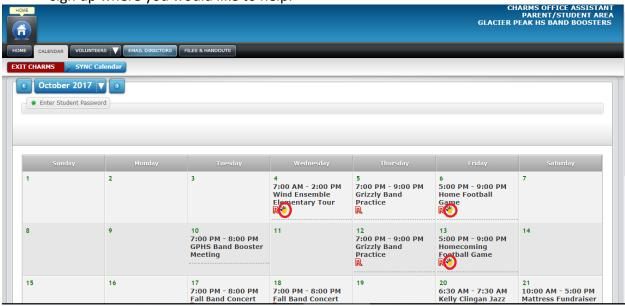


Note: You **DO NOT** need a student password to sign up to volunteer or to chaperone for any event. Even though these Password boxes are on the home page, you DO NOT need to enter anything here to navigate to the Calendar, Volunteers, Email, or Files through the tabs at the top of the page.

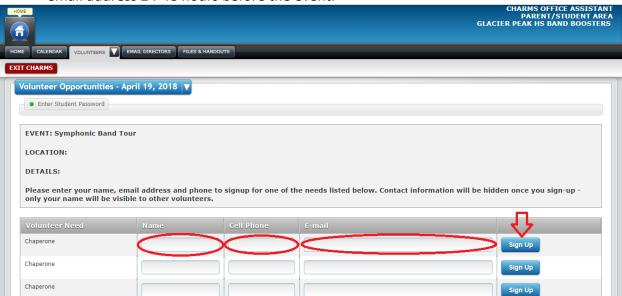
5) To view the Calendar of Band Events and also to see if volunteer/donation opportunities are available, click one on the Calendar Tab at the top of the page, or on the Public Calendar Icon at the bottom of the page.



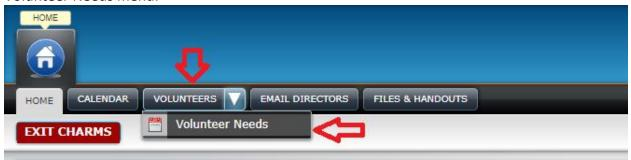
Navigate to the month/day and event for which you would like to volunteer or chaperone. Click on the "rainbow hand" to see the list of opportunities available and sign up where you would like to help.



You will be asked for your name, cell phone and email. Once you enter this information click on the "Sign Up" button and you're done! A reminder email will be sent to your email address 24-48 hours before the event.



6) Alternately, you can click on the Volunteers Tab at the top of the page and then Volunteer Needs menu.



You can then select an event from the drop down list next to "Show Volunteer Needs". Once you select the event click once on "Show Volunteer Needs" and you can sign up the same way as was shown above.

